

MUKONO DISTRICT LOCAL GOVERNMENT COUNCIL SCORECARD ASSESSMENT FY 2018/19



L-R: Ms. Rose Gamwera, Secretary General ULGA; Mr. Ben Kumumanya, PS. MoLG and Dr. Arthur Bainomugisha, Executive Director ACODE in a group photo with award winners at the launch of the 8th Local Government Councils Scorecard Report FY 2018/19 at Hotel Africana in Kampala on 10th March 2020

1.0 Introduction

This brief was developed from the 8th scorecard report titled, "The Local Government Councils Scorecard FY 2018/19. The Next Big Steps: Consolidating gains of decentralisation and repositioning the local government sector." The brief provides key highlights of the performance of elected leaders and Council of Mukono District Local Government during Financial Year 2018/19.

1.1 About the District

Mukono District is located in central Uganda. The District neighbours Wakiso to the west, Kayunga to the north, Buikwe to the east and Kalangala to the south. Mukono has 15 Subcounties, 1 Municipality with 2 divisions and 4 Town Councils. The district has 80 parishes and 592 villages. Mukono District has a total population of approximately 701,400 people (UBOS, 2019).

1.2 The Local Government Councils Scorecard Initiative (LGCSCI)

The main building blocks in LGCSCI are the principles and core responsibilities of Local Governments as set out in Chapter 11 of the Constitution of the Republic of Uganda, the Local Governments Act (CAP 243) under Section 10 (c), (d) and (e). The scorecard comprises of five parameters based on the core responsibilities of the local government Councils, District Chairpersons, Speakers and Individual Councillors. These are classified into five categories: Financial management and oversight; Political functions and representation; Legislation and related functions; Development planning and constituency servicing and Monitoring service delivery. The parameters are broken down into quantitative and qualitative indicators. Separate scorecards are produced for the Chairperson, Speaker of Council, Individual Councillors, and the District Council as a whole.

The major rationale of the LGCSCI is to induce elected political leaders and representative organs to deliver on their electoral promises, improve public service delivery, ensure accountability and promote good governance through periodic assessments.

1.3 Methodology

The FY 2018/19 LGCSCI assessment was conducted from July to September 2019. The scorecard used both qualitative and quantitative tools to collect data. These included: face-to-face structured interviews, civic engagement meetings, documents' review, key informant interviews, field visits and photography. Out of the 34 elected leaders (including District Chairperson and Speaker of Council), a total of 32 members, of which 20 were male and 12 female and Council were assessed. Unfortunately, the district council lost two councillors, Hon. Mastulah Namaganda (Ntenjeru and Mpatta Sub Counties) and Hon. Roy Grace Namayanja (Nakisunga Sub County) during the vear under review.

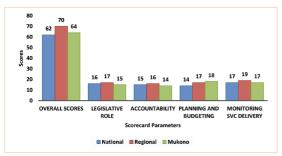
2.0 Results of the Assessment

This section highlights the performance of the Council, Chairperson, Speaker of Council and Councillors of Mukono District Local Government during the FY 2018/19.

2.1 Performance of Mukono District Council

Mukono District Local Government Council has a total of 32 members including the Chairperson and Speaker. The total number of council members should have been 34, unfortunately 2 (two) councillors passed away that is Hon. Roy Grace Namayanja (Nakisunga Sub County) and Hon. Mastulah Namaganda (Ntenjeru and Mpatta Sub Counties. In terms of performance, Mukono District Council scored 64 points out of the 100 possible points, an improvement from the previous assessment where council obtained 50 points out of 100 possible points. During FY2018/19 council's performance was slightly higher than the national average score at 62 out of 100 points but lower

Figure 1: Performance of Mukono District Council on Key Parameters Relative to National and Regional Average Performances



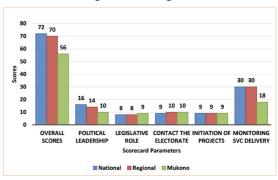
Source: Local Government Council Scorecard Assessment FY 2018/19

than the regional average score at 70 out of 100 points. Council's performance under the parameter of planning and budgeting was exceptional having attained 18 points out of the 20 possible points. This was a high score considering that the national and regional average scores were 14 out of 20 points and 17 out of 20 points respectively. Despite the tremendous performance under the planning and budgeting, Council registered a weak performance on monitoring service delivery with 17 out of a possible 30 points. This was because the monitoring exercise was not sufficiently done and in cases where it was done, there was no evidence of monitoring reports produced as well as follow up actions undertaken from the issues that arose. However, the District Council's scores under monitoring service delivery units were similar to those at the national level but lower than the regional average scores at 19 out of 30 possible points. Table 1 shows the performance of Mukono District Council.

2.2 Performance of the District Chairperson

During the year of review, Hon. Andrew Ssenyonga was the District Chaiperson and was serving his first term. He subscribes to the NRM political party. The chairperson scored 56 points out of the 100 possible points. Although this was lower than the regional and national averages which stood at 72 out of 100 points and 70 out of 100 points respectively, the chairperson made an improvement of 24 points from the previous assessment. His best performance was on the initiation of projects where he scored 9 out of the 10 points and this average ran through at both national and regional levels. Hon. Senyonga also registered exceptional performance on contact with the electorate where he scored 10 out of the 10 points which was equivalent to the

Figure 2: Performance of Mukono District Chairperson on Key Parameters Relative to National and Regional Average Performances



Source: Local Government Council Scorecard Assessment FY 2018/19

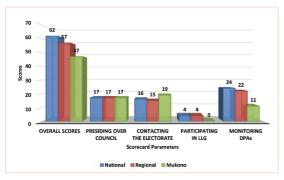
scores at regional level with 9 out of 10 points at national level.

As a political head, the chairperson obtained an average performance on the parameter of provision of political leadership where he scored 10 out of 20 points which was lower than both the regional and national averages at 14 out of 20 points and 16 out of 20 points respectively. With regard to monitoring service delivery, Hon. Senyonga realized a weak performance of 18 out of 45 points because he had no evidence of monitoring reports. Table 2 shows the performance of Mukono District Chairperson.

2.3 Performance of the Speaker of Council

During the year under review, Hon. Emmanuel Mbonye was the Mukono District Speaker of Council. He subscribes to the NRM political party and was serving in this office for the first time but this was his second term as councillor for Mpatta Sub County. Hon. Mbonye scored 47 out of 100 points which was 14 points lower than his score in the previous assessment. This was also lower than both the regional and national average scores which were at 57 out of 100 points and 62 out of 100 points respectively. His best performance was realized on his contact with the electorate where he scored 19 out of 20 points. This was higher than the regional and national averages at 15 out of 20 and 16 out of 20 points respectively. Hon. Mbonye also performed well on the parameter of presiding over council where he obtained 17 out of the 25 which was the same average across the national and regional levels. However, the Speaker's performance on monitoring service delivery was below average since he only obtained 11 points out of 45 possible points. The regional and national averages under this parameter were 22 out of 45 points and 24 out of 45 points respectively. Like in the previous assessment, Hon.

Figure 3: Speaker of Council's Performance on Key Parameters Relative to National and Regional Average Performances



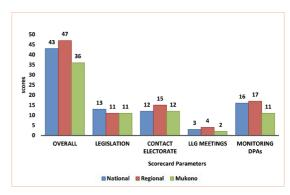
Source: Local Government Council Scorecard Assessment FY 2018/19

Mbonye's performance on participation in lower local governments was found wanting. He did not earn any point, although the regional and national averages were quite low too, at 4 out of 10 possible points. Table 3 illustrates the performance of the Speaker of Mukono District Council.

2.4 Performance of the District Councillors

The average score for councillors was 36 points out of 100 possible points, 2 (two) points lower than in the previous assessment. The Councillors' performance was very low, considering the regional and national averages which were at 47 out of 100 points and 43 out of 100 points respectively. During the year under review, Hon. Stephen Mufuwa (Nakisunga Sub County) emerged as the best male councillor with 75 out of 100 points, an improvement by 13 points from the previous assessment. On the other hand, Hon. Sylvia Kyobe (Nama/Kyampisi) emerged as the best female councillor in Mukono District Council obtaining 68 out of 100 points, a remarkable improvement by 30 points from the previous assessment. Overall, the councillors' best performance was under the parameter of contact with the electorate whose average was 12 out of 20 points. This was similar to the national average but below the regional average which was at 15 out of 20 points. Generally, the performance of councillors in the other parameters (Legislation (11 out of 25 points), Participation in LLGs (2 out of 10 points) and Monitoring service delivery (11 out of 45 points)) was wanting as it was below average. Majority of the councillors did not perform well in monitoring service delivery because they had no evidence of monitoring reports as well as follow up actions of issues that arose, in cases where they endeavored to monitor. In addition, several councillors also did

Figure 4: Performance of Mukono District Councillors on Key Parameters Relative to National and Regional Average Performances



Source: Local Government Council Scorecard Assessment FY 2018/19

not meet the threshold of attending LLG council meetings (at least 4 (four) times) claiming that they were not invited or the district council schedule of meetings collided with that of LLGs hence the poor performance. Table 4 shows the performance of Mukono District Councillors.

3.0 Critical Factors Affecting Performance

3.1 Key Factors Enabling Good Performance

- Availability of coordinating centres: All councillors had designated coordinating centers where they can be reached by their electorate which enhances accountability and improved service delivery.
- Membership to District Executive Committee: Councillors who were members of the District Executive Committee had an added advantage for instance, they had access to offices and additional resources to carry out council activities like monitoring service delivery.

3.2 Key Factors Affecting Performance

- Unavailable minutes: The minutes from some committees were not easily available so the councillors did not perform well under the parameter of legislation since it could not be ascertained whether or not they had attended those meetings. This equally impacted on the Speaker's performance especially on the indicator of timely production of minutes.
- Lack of a substantive clerk to council: At
 the time of the assessment, the clerk to council
 who had served under the year that was being
 assessed had long handed over the office and
 so the incoming clerk did not have sufficient
 information. Worse still, towards the end of the
 assessment, a new clerk to council assumed
 office. Therefore, the lack of a substantive clerk
 to council worked against the councillors and
 council.
- Poor documentation of issues: Whereas
 councillors reported on issues raised during
 council meetings, many of such were not easy
 to trace in the minutes, something which cost
 performance due to lack of evidence for their
 claims. In the same way, councillors failed to
 produce activity and monitoring reports to back
 their claims of having carried out such activities/
 monitoring.

- Restriction of moving motions to committee chairpersons: The way council business is conducted in Mukono is such that only committee chairpersons are allowed to move motions after agreeing on issues within the committees. Ordinary councillors are deprived of performing this duty during council meetings which jeopardized their performance.
- Low civic awareness among community members: From the various community engagement meetings conducted, as well as interactions with district officials, it was noted that the majority of citizens make demands outside the mandate of councillors. It was for such a reason numerous councillors felt uncomfortable keeping in contact with their electorate.
- Low attendance of lower local government meetings: Failure of councillors to attend lower local government meetings affected their performance. They claimed that they were not invited or invited late or worse still blamed it on the collision of the schedules of meetings at the various levels.

4.0 Recommendations

- There is need for the district council to advocate a substantive clerk to council who should undergo capacity building on proper documentation and management of records.
- Councillors should increase sensitization efforts for citizens to understand their obligations such as the importance and role of keeping children in school as well as provision of food to the children while at school. Otherwise citizens will continue to demand the wrong things from councillors.
- The district council should identify new sources
 of local revenue to increase funds for the
 facilitation of council operations like monitoring
 service delivery. In addition, the council should
 devise means of sealing off of all leakages of
 revenues being lost during collection in the
 district.
- All political leaders in the district should improve on record keeping of the activities they participate in on behalf of council and on their own behalf.
- The Speaker should communicate and share the council schedule with LLGs, such that the meetings for the respective councils are not colliding.

Table 1: Performance of Mukono District Council FY2018/19

Monitoring Service Delivery	lstoT du	30	17	17
Del	ENB	4	-	7
ice	TA3	4	-	-
erv	Agriculture	4	1	7
S G	Roads	4	3	7
orir	Water	4	3	7
onit	Health	2	4	က
Ž	Education	2	4	က
nd g	Sub Total	20	18	14
Planning and Budgeting	Focsi Revenue	Ξ	6	2
ınni udg	District Budget	4	4	4
Pla B	Plans, Vision and Mission	2	5	2
	Sub Total	25	14	15
		2	1	_
Accountability	Principles of Accountability	က	0	0
	OSO to tnamevlovni	7	2	2
	Administrative Accountability	8	9	2
	Political Accountability	œ	3	2
	Fiscal Accountability	4	3	က
	Sub Total	25	15	16
	Capacity Building	ო	-	7
	Petitions	7	-	-
	Legislative Resources	4	2	က
Ē	Public Hearings	7	0	-
slation	Conflict Resolution Initiatives	÷	1	-
Legisla	Ordinances	က	3	2
7	Motions Passed by the Council	ဗ	3	2
	Committees of Council	က	-	2
	Membership to ULGA	2	_	_
	Rules of Procedure	2	2	2
	2018/19	100	64	62
ance	2016/17	100	20	51
Performance	District	Max Score	Mukono	Average

Table 2: Performance of the District Chairperson

	Sub Total	45	18	29
Monitoring Service Delivery	Environment	2	4	က
Ser	TA3	2	0	N
toring Se Delivery	Water Sources	7	2	4
tori De	Roads	7	7	IJ
loni	Schools	7	9	2
2	Health	7	2	5
	Agriculture	7	9	9
s of	lstoT du S	10		
Initiation of Projects	NGOs	2	2	2
nitia Pro	Communal Projects	7	1	-
=	Projects Initiated	က	3	က
act n rate	Sub Total	10	10	œ
Contact with Electorate	Issues by Electorate	2	2	4
C Ele	Meetings Electorate	5	5	4
e e	Sub Total	15	6	တ
lativ ole	Bills by Executive	2	က	7
Legislative Role	Motions Executive	8	4	2
Ļ	lionnoO	2	2	7
	Sub Total	20	10	16
hip	Central Gov't	4	2	က
Political Leadership	Boards		1	7
Lea	Servants Commissions/	7	0	က
cal	Oversight Civil	4		
oliti	State of Affairs	2	7	7
<u>ď</u>	Monitoring Admin	2	5	4
	DEC	က	7	7
for	2018/19	100	56	72
Perfo	2016/17	100	32	62
	Terms		-	
	Political Party		NRM	
ers	District		M Mukono NRM	
Identifiers	Gender		Σ	
Ide	Иате		Andrew Ssenyonga	Average Score

Table 3: Speaker of Council's Performance FY 2018/19

<u>></u>	Sub Total	45	Ξ	24
Monitoring Service Delivery	Environment	2	-	က
e De	JA∃	2	-	-
Z Ş	Roads	7	-	4
Se	Water	7	-	4
ring	Agriculture	7	-	က
nito	Education	7	-	4
§	Health	7	2	5
LLG	Participation in LLG	10	0	4
O	Sub Total	20	19	16
Contact Electorate	Coordinating Centre	တ	6	æ
ပြု မြေ	Electorate	=	9	8
Ш	Meetings			
_	Sub Total	25	17	17
ıncil	Special Skills	2	0	0
ပိ	Record of Motions	က	3	2
Ver	Records Book	2	2	2
Presiding over Council	Business Committee	က	2	2
	Rules of Procedure	တ	7	7
_	Chairing Council	က	က	က
4	% Change		-23	18
Perfor mance	2018/19	100	47	62
_	2016/17	9	61	57
	Terms Served		-	2
	Gender		Σ	
	District		Mukono	
fiers	Constituency		Mpatta	
Identifiers	Political Party		NRM	
	Иате	Maximum Scores	Emmanuel Mbonye NRM Mpatta Mukono	Average

Table 4: Performance of District Councillors FY 2018/19

	Sub Total	45	28	21	24	15	21	18	26	14
Monitoring Service Delivery	ENB	2	-	4	2	4	4	2	4	_
	FAL	2	0	0	0	-	0	0	က	0
toring Se Delivery	Water	7	7	_	_	7	.2	1	_	-
itor De	Agriculture	7 7	3 7	5 0	5 0	1 0	1 5	3 3	5 4	3 5
Mon	Education		7	4	9	_	_	8	4	က
	Health		3			_	2	3	2	_
LLG	Sub County Meetings	-1	9	2	9	9	0	9	4	9
ct ate	Sub Total	20	20	20	20	20	13	6	6	16
Contact Electorate	Office	6	6	တ	6	ဝ	7	6	7	6
Cc	Meeting Electorate	Ξ	11	11	11	11	11	0	2	7
'n	Sub Total	25	21	22	11	16	21	21	14	14
atio	Special Skills	4	0	4	0	0	0	0	-	0
Legislation	Motion	2	2	2	0	2	2	2	0	2
_ =	Committee	∞	8	∞	8	∞	∞	8	∞	∞
	Plenary	ω	8	ω	က	က	∞	8	က	-
Perfor mance	% Change		21	79	17	78	34	29	10	6-
	2018/2019	8	75	89	61	22	22	54	23	20
	2016/17	9	62	38	25	32	4	42	48	22
	Terms Served		-	-	-	7	7	-	-	-
	Gender		Σ	Щ	Σ	Σ	Σ	Σ	ட	Σ
Identifiers	Constituency		NRM Nakisunga S/C	NRM Nama/Kyampisi	NRM Nabbale S/C	Goma Div	NRM Mpunge S/C	Youth	Nagojje/Ntunda S/C	Ntenjeru S/C
	Political		NBM	NBM	NBM	DP	NBM	NBM	NRM	DP
	Изте	Maximum Scores	Stephen Mufuwa	Sylvia Kyobe	Abbas Kabenge	-ukeman Ssegayi	-awrence Semakula	Faisal Kigongo Luggya	Anna Lubulwa*	Francis Lukyamuzi

	Sub Total	45	12	6	6	19	18	6	16	2	20	9	18	4	4	11	5	2	0	2	0	0	0	0	1
Monitoring Service Delivery	ENB	2	_	-	-	0	5	2	4	-	4	_	· -	1	1	. 0	4	-	0	0	0	0	0	0	. 2
	FAL	2	0	0	0	0	N	0	0	0	0	0	0	0	0	0	0	0	0	_	0	0	0	0	0
	Roads	7	7	1	က	_	က	-	5	_	1	1	2	_	0	0	1	0	0	0	0	0	0	0	7
ring eli	Water	7	-	2	-	-	က	-	0	0	4	_	2	_	0	0	0	_	0	0	0	0	0	0	7
n je	Agriculture	7	1	0	_	3	က	0	1	-	2	1	-	_	_	-	0	1	0	0	0	0	0	0	7
Š	Education	7	-	-	0	7	-	-	-	-	2	-	-	0	-	2	0	-	0	0	0	0	0	0	7
	Health	7	1	1	_	2	_	_	2	-	1	1	2	0	_	2	0	1	0	-	0	0	0	0	7
LLG	Sub County Meetings	10	10	0	8	2	0	0	0	0	0	0	0	2	0	0	0	0	0	0	0	0	0	0	2
orte	Sub Total	20	6	20	Ξ	9	6	9	20	20	15	6	12	20	20	6	2	13	12	7	7	2	7	7	12
Contact	Office	0	7	ဝ	0	0	2	စ	6	တ	2	7	7	6	6	2	7	6	2	7	7	7	0	0	2
Contact Electorate	Meeting Electorate	Ξ	7	Ξ	11	4	4	-	=	11	10	7	10	11	11	7	3	4	10	0	0	0	0	0	7
_	Sub Total	25	16	16	16	16	14	21	2	7	1	21	4	4	4	1	10	-	2	8	9	2	-	-	11
ij	Special Skills	4	0	0	0	0	0	0	0	0	0	0	0	0	0	0	1	0	1	0	0	1	0	0	0
Legislation	Motion	2	2	0	0	0	2	2	0	0	0	2	0	0	0	0	0	0	0	0	2	0	0	0	7
Le	Committee	∞	8	8	œ	8	ω	ω	-	က	0	8	က	_	က	0	8	0	0	0	0	0	0	0	2
	Plenary	∞	က	œ	ω	œ	-	ω	-	ω	_	8	-	က	-	-	-	-	_	ω	_	_	_	-	4
	% Сһапде		47	36	2	72	-34	21	12	-27	9	-32	9	-21	ن	91	-43		-30		-86	-26	-88	-93	1
Perfor mance	2018/2019	9	47	45	44	43	41	40	38	36	36	36	34	30	28	21	20	19	14	12	8	4	က	က	36
_	2016/17	100	32	33	42	25	62	33	34	49	34	53	32	38	53	11	32		20		26	17	22	43	38
	Terms Served		2	-	-	-	-	-	-	7	-	-	-	-	က	-	-	-	-	-	-	-	-	-	
	Gender		Σ	Щ	Σ	Σ	Σ	ш	Σ	Σ	Щ	Щ	ш	ш	ш	Σ	Σ	Щ	Σ	Σ	ш	Щ	Σ	Σ	
Identifiers	Constituency		Koome S/C	Goma Div	Seeta Namuganga	Kimenvedde S/C	Nama S/C	Central Div	Ntunda S/C	Central Div	Nabbaale/Kimenyedde	Seeta Namuganga	Koome/Mpunge S/C	Older Persons	PWD	Kyampisi S/C	Older Persons	Workers	PWD	Workers	Kasawo S/C	Youth	Kasawo S/C	Nagojje S/C	
Ident	Political		NBM	DP	NBM	NBM	NRM	DP	IND	DP	NBM	NBM	NRM	NBM	NBM	DP	NBM	NBM	NBM	IND	NBM	NBM	NBM	NRM	
	Азте	Maximum Scores	Asuman L. Muwumuza	Specioza Nassolo	Ronald Kayanja	Edward Mutebi Kiwanuka	Fred Musonge Nkajja	Betty Nakasi	Timothy Kisakye	Julius D. Ssemakula	Betty Nansubuga*	Sarah Kayaga	Afuwa Kiiza	Claudia Kamya	Annet Nakanwagi	Ronald Kikomeko*	Joseph Mukasa Ssozi	Mariam Mirembe	Abdul Nsubuga*	Gonzaga Ssensamba	Samalie Musenero*	Joanita Nalweyiso*	Sabiiti Ssekisambu*	Davis Lukyamuzi*	Average

*Councillors Assessed Using Secondary Data

REFERENCES

Bainomugisha, A., Mbabazi, J., Muhwezi, W., W., Bogere, G., Atukunda, P., Ssemakula, E.G., Otile, O., M., Kasalirwe, F., Mukwaya, N., R., Akena, W., Ayesigwa, R., The Local Government Councils Scorecard FY 2018/19: The Next Big Steps; Consolidating Gains of Decentralisation and Repositioning the Local Government Sector in Uganda. ACODE Policy Research Paper Series No. 96, 2020.

Mukono District Local Government (2019), Minutes of Mukono District Council FY 2018/19
______ (2015), District Development Plan 2015/2016-2019/2020
Republic of Uganda (1995), Constitution of the Republic of Uganda
_____ (1997), Local Governments Act (CAP 243) as amended
UBOS (2019), District Population Projection 2015-2030

About ACODE: The Advocates Coalition for Development and Environment (ACODE) is an independent public policy research and advocacy Think Tank based in Uganda, working in the East and Southern Africa sub-regions on a wide range of public policy issues. Our core business is policy research and analysis, outreach and capacity building. Since it's founding 19 years ago, ACODE has emerged as one of the leading regional public policy think tanks in Sub-Saharan Africa. For the last 8 consecutive years, ACODE has been recognized among the Top-100 Think Tanks worldwide by the University of Pennsylvania's annual Global-Go-To Think Tank Index Reports.

About LGCSCI: The Local Government Councils Scorecard Initiative (LGCSCI) is a policy research and capacity building initiative implemented by ACODE and ULGA. The initiative is a strategic social accountability initiative that enables citizens to demand excellence of their local governments and enables local governments to respond effectively and efficiently to those demands with the aim of improving service delivery.

ABOUT THE AUTHORS

Rebecca Nalwoga-Mukwaya is a Research Assistant at the Advocates Coalition for Development and Environment (ACODE) - one of the leading public policy research think tanks in Eastern and Southern Africa Sub-regions. Rebecca has been a researcher under ACODE's Local Government Council Scorecard Initiative since 2016. Rebecca has contributed to ACODE's research work.

Stephen Ssemakula is the Executive Director of Community Development Concern. He has been a researcher under ACODE's Local Government Council Scorecard Initiative for the last7 years.

Kigoonya Deoson is an independent Researcher based in Mukono with Lasmotec Foundation –UG who has extensive expertise in community development facilitation, Health, Education, Water and Sanitation and Governance. He is in his 8th year of research work with ACODE in Mukono District.

ADVOCATES COALITION FOR DEVELOPMENT AND ENVIRONMENT

Plot 96, Kanjokya Street, Kamwokya. P. O. Box 29836, Kampala. Tel: +256 312 812150 Email: acode@acode-u.org; library@acode-u.org. Website: www.acode-u.org

WITH SUPPORT FROM:

