

LUWEERO DISTRICT LOCAL GOVERNMENT COUNCIL SCORECARD ASSESSMENT FY 2018/19



L-R: Ms. Rose Gamwera, Secretary General ULGA; Mr. Ben Kumumanya, PS. MoLG and Dr. Arthur Bainomugisha, Executive Director ACODE in a group photo with award winners at the launch of the 8th Local Government Councils Scorecard Report FY 2018/19 at Hotel Africana in Kampala on 10th March 2020

1.0 Introduction

This brief was developed from the scorecard report titled, "The Local Government Councils Scorecard FY 2018/19. The Next Big Steps: Consolidating gains of Decentralisation and Repositioning the Local Government Sector." The brief provides key highlights of the performance of elected leaders and Council of Luwero district Local Government during FY 2018/19.

1.1 Brief about Luwero District

The district lies north of Kampala, between latitude 20 North of the Equator and East between 320 and 330. The total area of Luwero District is approximately 2577.49 Sq. kilometers. It is bordered by Mukono and Wakiso Districts in the south, Nakaseke in the west, Nakasongola in the north and in the east is Mukono District. The district has two counties, 10 sub counties, 3 town councils, 91 parishes and 594 villages. The district total population was estimated at 523,600 people (UBOS, 2019).

1.2 The Local Government Councils Scorecard Initiative (LGCSCI)

The main building blocks in LGCSCI are the principles and core responsibilities of Local Governments as set out in Chapter 11 of the Constitution of the Republic of Uganda, the Local Governments Act (CAP 243) under Section 10 (c), (d) and (e). The scorecard comprises of five parameters based on the core responsibilities of the local government Councils, District Chairpersons, Speakers and Individual Councillors. These are classified into five categories: Financial management Political and oversight; functions and representation; Legislation related functions: Development and planning and constituency servicing and Monitoring service delivery. The parameters are broken down into quantitative and qualitative indicators. Separate scorecards are produced for the District Chairperson, Speaker of Council, individual Councillors, and Council as a whole.

The major rationale of the LGCSCI is to induce elected political leaders and representative organs to deliver on their electoral promises, improve public service delivery, ensure accountability and promote good governance through periodic assessments.

1.3 Methodology

The FY 2018/19 LGCSCI assessment used face-to-face structured interviews, civic engagement meetings, documents' review, key informant interviews, field visits and photography to collect the relevant data. The assessment was conducted between July and September 2019. A total of 30 elected leaders (28 District Councillors, Chairperson and Speaker) and Council were assessed.

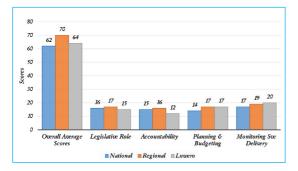
2.0 Results of the Assessment

This section highlights the performance of Council, Chairperson, Speaker of Council and Councillors of Luwero District Local Government during the FY 2018/19.

2.1 Performance of Luwero District Council

Luwero District Council scored 64 out of 100 possible points. With an average score of 62 points for all the 35 councils that were assessed, the performance of Luwero District was two points above the national perspective. At the regional level, Luweero lagged behind since the average regional scores were at 70 out of the 100 possible points. The best performed

Figure 1: Performance of Luwero District Council on Key Parameters Relative to National and Regional Average Performances



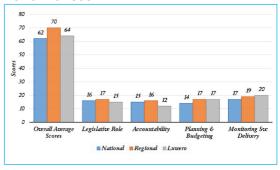
Source: Local Government Councils Scorecard Assessment FY 2018/19

parameter for the district was the parameter on planning and budgeting where the council scored 17 out of the 20 possible points. This was the average score for the region but was lower at the national level with 14 points. However, the parameter on accountability to citizens was the lowest at 12 out of 25 points, lower than both the regional and national levels at 16 and 15 points respectively. Figure 1 presents the performance of council.

2.2 Performance of the District Chairperson

The district chairperson is Hon. Ronald Ndawula who subscribes to the ruling NRM party and serving his second term in office in the same position; scored 80 out of 100 possible points, a one point improvement from the previous assessment. With an average score of 70 points at the regional level and 72 points at the national level, the Chairperson's performance was impressive. Hon. Ndawula's performance was rated as excellent under two (2) parameters: contact with the electorate where he scored the maximum points (10 out of 10 points) and initiation of projects where he scored 9 out of the 10 possible points. Despite the outstanding performance in the above mentioned parameters, the Chairperson registered an average performance (9 out of 15 points) under the parameter on legislation. This was after he failed to have the DEC meet the threshold in presenting motions for resolution of council as per the scorecard requirement. Table 2 presents a summary of the Chairperson's performance.

Figure 2: Performance of the Luwero District Chairperson on Key Parameters Relative to National and Regional Average Performances



Source: Local Government Councils Scorecard Assessment FY 2018/19

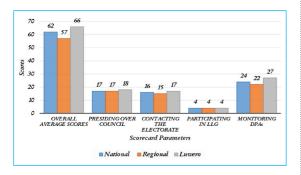
2.3 Performance of the District Speaker of Council

Hon. Dithan Mayanja Kikabi the speaker to the district council also represents the people of Kikyusa Subcounty and subscribes to NRM ruling party. The speaker scored 66 out of 100 points an improvement from the previous assessment. Hon. Kikabi who subscribes to the ruling NRM party, represents the people of Kikyusa Sub County. His performance was above both the regional and national levels at 57 and 62 points respectively. Hon. Kikabi's best performed parameter was contact with electorate where he scored 17 out of 20 points. The Speaker's performance was above the regional and national scores at 15 and 16 points respectively. His performance under the parameter of participation in LLGs was generally weak at 4 out of 10 points. This was attributed to the fact that he had no substantive evidence for having participated in the council of Kikyusa Sub County. Table 3 presents a summary of the Speaker's performance.

2.4 Performance of the District Councillors

Overall the performance of the district councillors was fair with an overall average score of 54 out 100 points, a slight improvement by two (2) points obtained in the FY 2016/17 assessment. In comparison to the regional and national average scores at 47 and 43 points respectively. Councillors' best performance was registered under the parameter of contact with electorate where

Figure 3: Speaker of Council's Performance, Luwero District on Key Parameters Relative to National and Regional Average Performances



Source: Local Government Councils Scorecard Assessment FY 2018/19

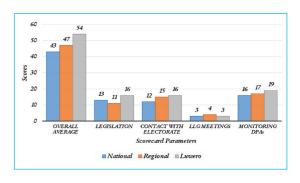
they obtained an average score of 16 out of 20 points. This performance was higher than both the regional and national average scores at 15 and 12 points respectively. Despite the impressive performance under contact with electorate, councillors did not perform well under the parameters of participation in LLGs and monitoring service delivery at 3 out of 10 points and 19 out of 45 points respectively. The poor performance under monitoring service delivery was particularly due to lack of evidence of monitoring and follow up actions to ensure positive changes. Similarly, councillors could not adduce evidence for participation at LLGs hence the poor performance. At Individual level. Hon. Hussein Kato (Bombo Town Council) emerged as the best male councillor in Luwero District Council garnering 88 out of 100 points. On the other hand, Hon. Flavia Nakitende (Kalagala Sub County) emerged as the best female councillor scoring 67 out of 100 points in council. Figure 4 presents the performance of the councillors in relation to the national and regional scores.

3.0 Critical Factors Affecting Performance

3.1 Factors Enabling Performance

 Contact with electorate: To some extent, councillors have started appreciating their role of contacting the electorate as a basis for acquiring feedback that forms their

Figure 4: Performance of Luwero District Councillors on Key Parameters Relative to National and Regional Average Performances



Source: Local Government Councils Scorecard Assessment FY 2018/19

- debates in council. In addition, councillors took advantage of other stakeholders like NGOs that convened meetings to air out concerns of service delivery.
- Experience of councillors: Councillors serving more than one term performed better because they had amassed more experience concerning their roles hence appreciating their roles.
- Level of education: The performance of councillors was better for those with higher levels of education because they were more active or engaged more when it came to the legislative role. They engaged more in debates in council and articulated issues better than those that had attained lower levels of education.
- Membership to the district executive committee and other committees: Membership in certain committees also played a role in the level of performance. For instance, councillors that also served as members of the DEC had greater opportunities of performing better than the ordinary councillors as they had more privileges - entitled to full time service (office, emoluments and allowances) making execution of their roles easier.

3.2 Factors Hindering Performance

- Inadequate understanding of roles and responsibilities. Majority of the new councillors were not conversant with their roles and responsibilities. For instance, during the assessment majority of new councillors confessed that they were not aware that they were supposed to produce written monitoring reports.
- Participation in sub county councils: A
 number of the councillors have not made
 an effort to attend the councils and so do
 not get the issues that are raised from the
 sub counties as well as taking feedback
 from the district council to LLGs.

- Lack of evidence: Many of the councillors did not have monitoring reports and did not have any record of the meetings that they have held in their constituencies.
- Laxity and apathy by some of the councillors especially the old councillors.
 This was evident when it came to appreciation of the score card initiative.
 One of the councillors declined to be assessed hence poor performance.
- The big size of the constituency especially of the councillors representing the Special Interest Groups such as women and youth. These are expected to cover an entire district yet they receive the same facilitation as the rest of the councillors.

4.0 Recommendations

- The Speaker's office should closely monitor the Clerk to Council to ensure timely production of minutes.
- All political leaders should endeavor to keep records of their activities through the use of diaries and personal files.
- Councillors should endeavor to build their capacity through participating in capacity building activities both within and outside the district.
- The Council should organise exchange learning visits for councillors to learn from districts whose councils performed better.
- The district council should appropriate some funds out of their local revenues to facilitate monitoring activities of councillors.
- The Council should introduce a mandatory requirement for councillors to produce individual monitoring reports to committees and council.
- The District Executive Committee should involve district councillors when carrying out monitoring visits and supervision.

Table 1: Performance of Luwero District Council FY 2018/19

7	Sub Total			
Monitoring Service Delivery		98	20	17
De	ENB ENB	4 4	0	1 2
vice	Agriculture	4	4	2
Sei	Roads	4	4	2
ring	Water	4	4	2
nito	Health	2	3	က
Мо	Education	2	က	က
þ	lstoT du	20	17	14
Planning and Budgeting	Focal Revenue	7	6	2
nin Idge	District Budget	4	4	4
Plar Bu	noissiM	Ť	Ť	
	Plans, Vision and	2	4	2
	Sub Total	22	12	15
īţ	Accountability			
abili	Involvement of CSO Principles of	က	0	0
Accountability	Accountability	2	2	2
0001	Administrative	ω	က	D.
Q	Political Accountability	ω	4	2
	Fiscal Accountability	4	က	က
	Sub Total	25	15	16
	Capacity Building	က	က	2
	Petitions	7	-	_
	Legislative Resources	4	2	က
L C	Public Hearings	2	0	_
islation	Initiatives			
Legis	Conflict Resolution	-	-	-
	Ordinances	က	0	7
	Motions passed by the Council	က	2	2
	lionuoO fo eeestlimmoO	က	က	2
	ABJU ot qideredmeM	2	-	-
	Rules of Procedure	7	2	2
	2018/19	100	64	62
uce	2016/17	100	64 (
mai			9	51
Performance	District	Max Score	Luwero	Average

Table 2: Performance of the Luwero District Chairperson FY 2018/19

5

	Sub Total	45	36	29			
ice	Environment	2	2	က			
Serv	JA∃	2	0	2			
Monitoring Service Delivery	Water Sources	7	7	4			
itori De	Roads	7	7	2			
Mon	Schools	7	7	2			
_	Agriculture Health	7	3	5			
—	Sub Total	10 7	9 7	9 5			
Initiation of Projects	NGOs	5 1	2	5			
itiation Projects	Communal Projects	7	-	-			
Init	Projects Initiated	က	3	က			
ıct ate	Sub Total	10	10	8			
Contact with Electorate	Issues by electorate	2	2	4			
ပီ မှု	Meetings Electorate	2	2	4			
ive	lstoT du2	15	6	6			
Legislative Role	Bills by Executive	5	2	7			
egi B	Motions Executive	ω	2	2			
	Council	7	2	2			
hip	Sub Total	20	16	16			
Political Leadership	Central gov't	4	3	က			
-ead	Commissions/Boards	7	2	2			
cal L	Oversight civil servants	4	4	က			
) III	Monitoring admin State of affairs	5 2	5 1	4 2			
ЪС	DEC DEC	က	1	7			
rfor	2018/19	100	80	72			
Perf	2016/17	100	26	62			
	Terms		2				
	Political Party						
ers	District		Luwero NRM				
ntifi	Gender Gender						
Ide	Мате		Ronald Ndawula	Average Score			

Table 3: Speaker of Council's Performance, Luwero District FY 2018/19

•	Subtotal	45	27	24
/ice	Environment	2	0	က
Serv	TΑΤ	2	0	-
Nonitoring Service Delivery	Roads	7	3	4
tori Del	Water	7	7	4
loni	Agriculture+	7	7	က
2	Education	7	7	4
	Health	_	3	2
LLG	Participation in LLG	9	4	4
Φ	Sub Total	20	17	16
Contact Electorate	Coordinating Centre	0	9	æ
ပ္ပမ္မ	Electorate	Ξ	11	æ
	Meetings			
ncil	Sub Total	25	18	17
Ποζ	Special Skills	2	2	0
er (Record of Motions	က	3	7
ò	Records Book	22	2	2
Presiding over Council	Business Committee	က	2	7
esic	Rules of Procedure	ဝ	9	7
P	Chairing Council	က	က	က
nce	% Change		20	18
Performance	2018/19	9	99	62
Per	2016/17	100	22	22
	Terms Served		2	7
	Gender		Σ	
	District		Luwero	
ers	Constituency		NRM Kikyusa	
Identifiers	Political Party		NBM	
	Язте	Maximum Scores	Dithan Kikabi Mayanja	Average

Table 4: Performance of Luwero District Councillors FY 2018/19

	Sub Total	45	41	31	27	31	24	20	20	21	24
Monitoring Service Delivery	ENB	2	2	4	0	4	4	-	_	4	2
Ser	LAT	5	2	0	0	0	0	0	0	0	0
toring Se Delivery	Roads	7	7	2	2	2	2	-	2	-	2
fori	Water	7	2	2	2	7	2	2	2	-	2
onii	Agriculture	7	2	2	2	2	0	-	_	2	က
Ž	Education	7	7	7	/	7	2	2	-	2	က
	Health	_	7	2	2	3	2	7	7	2	3
LLG	Sub County Meetings	9	2	4	9	æ	4	8	9	9	0
ct	Sub Total	20	20	20	20	20	20	20	20	17	20
Contact lectorat	Office	တ	6	6	ဝ	6	6	6	6	9	6
Contact Electorate	Meeting Electorate	11	11	11	11	11	11	11	11	11	11
_	Sub Total	25	25	21	18	16	21	21	21	22	21
atio	Special Skills	4	4	0	7	0	0	0	0	1	0
Legislation	Motion	2	2	5	0	0	2	2	5	2	2
Lec	Committee	œ	8	8	æ	8	8	8	8	8	8
	Plenary	œ	8	8	ω	8	æ	8	8	8	8
)ce	% Change		4-	6	32	34	09	77	14	-21	117
Performance	2018/2019	100	88	92	75	22	69	69	29	99	65
Per	71/9102	100	76	0/	22	99	43	68	29	84	30
	Terms Served		1	7	-	1	-	1	_	2	1
	Gender		Σ	Σ	Σ	Σ	Σ	Σ	Щ	Σ	Σ
s	Constituency		NRM Bombo TC	NRM Makulubita	Bamunanika	Kalagala	Butuntumula	Kamira	Kalagala	Nyimbwa	NRM Older Persons
Identifiers	Political		NBM	NBM	ΩN	NRM	NBM	NBM	IND	NBM	NBM
ם	Иате	Maximum Scores	Hussein Kato	Patrick Kisekwa Ssonko	Boniface Ssentongo	Herbert Kiggo	Ibrahim Muwonge Matovu	Patrick Mwesigye	Flavia Nakitende	Abdul Kalemeera	Joseph Sserugo

0	lstoT du2	45	21	27	28	59	16	14	21	21	14	8	15	20	20	0	7	7	0	11	0
Vice	ENB	2	-	4	-	4	1	0	-	1	0	4	2	1	4	-	0	1	0	0	0
Z 2	JAŦ	2	0	0	0	0	0	0	0	0	0	0	0	0	0	0	0	1	0	1	0
oring Se Delivery	Roads	7	-	2	-	2	-	-	2	0	2	2	0	2	1	-	-	-	0	5	0
	Water	7	2	2	2	2	2	-	2	2	2	2	-	-	2	0	-	-	0	0	0
Monitoring Service Delivery	Agriculture	7	2	2	7	2	0	0	0	2	0	0	-	2	0	-	0	-	0	0	0
Σ	Education	7	4	_	7	2	4	7	2	2	0	4	7	3	2	_	_	-	0	0	0
	Health	_	2	7	7	2	2	2	2	2	4	0	-	2	2	2	4	1	0	2	0
LLG	Sub County Meetings	9	9	4	4	0	2	0	0	10	0	0	0	2	0	0	0	0	0	0	0
Contact Electorate	Sub Total	20	9	17	20	12	19	17	12	15	17	20	17	9	16	19	6	12	13	9	6
Contact lectorat	Office	0	ဝ	9	6	7	6	9	7	2	9	ဝ	6	7	9	6	6	2	6	9	თ
S E	Meeting Electorate	Ξ	2	11	11	10	10	11	10	10	11	=	8	4	10	10	0	10	4	0	0
<u>_</u>	Sub Total	25	21	16	6	16	16	21	17	3	16	œ	14	11	3	11	21	16	16	6	14
Legislation	Special Skills	4	0	0	0	0	0	0	-	0	0	0	0	0	0	0	0	0	0	0	0
gisl	Motion	5	2	0	0	0	0	2	0	2	0	0	2	0	2	0	2	0	2	0	2
Le	Committee	∞	ω	8	ω	ω	8	ω	ω	0	8	0	8	8	0	æ	8	8	8	8	∞
	Plenary	∞	ω	8	-	ω	8	æ	ω	1	8	ω	-	3	_	က	8	8	က	1	-
e c	% Change		25	36	-5	19	-22	-13	19	11	-11	18	-12	-37	-25	-17	-18	ငှ			53
Performance	2018/2019	100	64	64	61	22	23	52	20	49	47	46	46	39	39	39	37	32	29	26	23
Per	71/9102	100	51	47	62	48	89	09	42	44	53	39	52	62	52	47	45	37			15
	Terms Served		က	-	-	-	2	က	-	-	7	2	-	7	3	-	-	2	7	1	က
	Gender		ш	Ь	Σ	Σ	Ь	ш	Щ	Σ	ш	ட	Σ	ш	ட	Σ	Σ	Ь	Σ	ш	ட
Ş	Constituency		Butuntumula	Zirobwe	Wobulenzi TC	Zirobwe	Bamunanika	Luwero SC&TC	Wobulenzi/Katikamu	PWD	Youth	Luwero S/C	Luwero T/C	Nyimbwa/Bombo	PWD	Youth	Katikamu	Kikyusa/Kamira	Workers	Workers	Makulubita
Identifiers	Political		NRM	NBM	NBM	NBM	NBM	NBM	NBM	NBM	IND	NBM	IND	NBM	NBM	IND	NBM	IND	NBM	NRM	NBM
þ	Иате	Maximum Scores	Isha Kayaga Shamim	Harriet Namugambe	Abbey Ssozi Bakisula	Geoffrey Musoke	Scolar Nabukalu	Rosette Katende	Doreen Annie Nabukenya	Herbert Sekabira	Victor Noerine Nabukenya	Joy Namulindwa	Vincent Kalumba Ssebayiga	Alli Zena Merrycillar	Deborah Nalubega	Ishahak Mugema	Umar Kasule	Christine Nakabugo	Samuel Mulwana	Christine Nakamanya	Hadijah Nakazzi Luliika*

*Councillors Assessed Using Secondary Data

REFERENCES

Bainomugisha, A., Mbabazi, J., Muhwezi, W., W., Bogere, G., Atukunda, P., Ssemakula, E.G., Otile, O., M., Kasalirwe, F., Mukwaya, N., R., Akena, W., Ayesigwa, R., The Local Government Councils Scorecard FY 2018/19: The Next Big Steps; Consolidating Gains of Decentralisation and Repositioning the Local Government Sector in Uganda. ACODE Policy Research Paper Series No. 96, 2020.

Luwero District Local Government (2019), Minutes of Luwero District Council FY 2018/19
(2019), Minutes of Standing Committees of Luwero District Council FY 2018/19
(2019), Minutes of the District Executive Committee FY 2018/19
Republic of Uganda (1995), Constitution of the Republic of Uganda
(1997), Local Governments Act (CAP 243) as amended
UBOS (2019), District Population Projection 2015-2030

About ACODE: The Advocates Coalition for Development and Environment (ACODE) is an independent public policy research and advocacy Think Tank based in Uganda, working in the East and Southern Africa sub-regions on a wide range of public policy issues. Our core business is policy research and analysis, outreach and capacity building. Since it's founding 19 years ago, ACODE has emerged as one of the leading regional public policy think tanks in Sub-Saharan Africa. For the last 8 consecutive years, ACODE has been recognized among the Top-100 Think Tanks worldwide by the University of Pennsylvania's annual Global-Go-To Think Tank Index Reports.

About LGCSCI: The Local Government Councils Scorecard Initiative (LGCSCI) is a policy research and capacity building initiative implemented by ACODE and ULGA. The initiative is a strategic social accountability initiative that enables citizens to demand excellence of their local governments and enables local governments to respond effectively and efficiently to those demands with the aim of improving service delivery.

ABOUT THE AUTHORS

Rebecca Nalwoga-Mukwaya is a Research Assistant at the Advocates Coalition for Development and Environment (ACODE) - one of the leading public policy research think tanks in Eastern and Southern Africa Sub-regions. Rebecca has been a researcher under ACODE's Local Government Council Scorecard Initiative since 2016. Rebecca has contributed to ACODE's research work.

John Segujja is a district researcher in Luwero district and the Executive Director of Community Development and Child Welfare Initiative (CODI), a CSO operating in Luwero District. He has participated in the district assessments since its inception in 2009.

Christopher Musisi is a district researcher in Luwero district and works as a Fields Operations Manager at Nakaseke Community Child Care (NCCC). Christopher has also undertaken scorecard assessments in Mpigi District. He has participated in the district assessments for the last six years.

ADVOCATES COALITION FOR DEVELOPMENT AND ENVIRONMENT
Plot 96, Kanjokya Street, Kamwokya. P. O. Box 29836, Kampala. Tel: +256 312 812150
Email: acode@acode-u.org; library@acode-u.org. Website: www.acode-u.org



